JAB Series

1 x 100Watt Class D Audio Amplifier Board - JAB2v2 (AA-JA31181)



Key Features

- 3.6 x 2.7 Inches PCB Size
- Bluetooth V5.0 apt-X HD
- High Receive Sensitivity with RF power up to 9dBm and -90dBm
- Supporting Various Audio Decode Formats as APTX, APTX HD, APTX-LL, SBC & AAC
- · Lithium Battery Board Supported
- Bluetooth Pairing Cancellation
- Integrated with DSP
- · Supporting PC UI Control
- Mixed Mono Output Provided
- Volume Control Port (Potentiometer)
 Distributors











All Audio Amplifier boards are complied with ROHS and they are pre-tested with our power supply solution to comply with FCC and CE. We could provide FCC, CE and RoHs certifications for customers' convenience. The test reports will be provided upon requests by e-mails only for customers who apply for bulky purchasement of MOV USD\$10,000 or MOQ 500pcs.

Ready for:



• Email:

info@wondom.com



Overview

JAB2v2 is audio amplifier board integrated with Bluetooth V5.0 (supporting apt-X HD), including four models as 2 x 50W, 2 x 30W, 1 x 100W and 1 x 60W. Besides power supply, JAB2v2 supports battery power, which greatly improves the portability. Bluetooth, battery power, light weight and high quality audio performance make JAB2v2 perfectly suitable for portable Bluetooth speakers, home audio, garden audio and DIY applications.

Thanks to the equipped DSP chip, JAB2v2 supports PC UI control after connection with WONDOM ICP5 or higher version(s), through which, you can adjust volume, gain, frequency and EQ setting. As for the details, please refer to 'PC UI Control' part.

In addition to speaker output, JAB2v2 offers an extra mixed output. Customers can configure it into a subwoofer signal by frequency adjustment in PC UI.

Electrical Specifications

Specifications typical @ +20°C, Powered by 24V DC, unless otherwise noted. Specifications subject to change without notice.

Paramete	r	Conditions	Min.	Тур.	Max.	Units
Number of Channels		-	-	1	-	-
Minimum	Load Impedance	-	-	2	-	Ω
Efficiency		1x 100W@2Ohm, 1kHz	-	79	-	%
Nominal Po	ower Requirement	@24V, 1kHz	-	127	-	W
Operating	Voltage	@1kHz, 2Ohm	12	24	26	V
Idle Powe	-	Signal detected	-	2.16	-	W
idle Fowe	ı	No Signal detected	-	1.92	-	W
Switching	Frequency	SD Floating@24V	-	400	-	kHz
Power Consumption		1/4 of max output power@2Ohm, 24V, 1kHz	-	32	-	W
		1/8 of max output power@2Ohm, 24V, 1kHz	-	17	-	W
	Standby	High-level Input Voltage	3.3	-	-	V
Control	(Low = inputs enabled)	Low-level Input Voltage	-	-	0.8	V
Control	Mute	High-level Output Voltage	3.3			V
	(High = outputs enabled)	Low-level Output Voltage	-	-	0.8	V
Standby Power		SD short to GND, only when low power module available	-	240	-	mW

^{*}Battery Undervoltage Protection point is preset to 10.4V in order to protect Lithium-Ion battery, LiFePo4 battery is strictly prohibited and not supported by default. For any change to this battery protection setting, an MOQ of 500pcs will be applied.

Audio Performance

Specifications typical @ +20°C, Powered by 24V DC, unless otherwise noted. Specifications subject to change without notice.

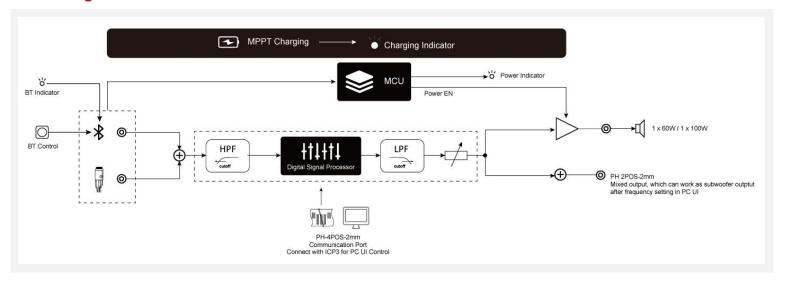
Parameter		Conditions	Min.	Тур.	Max.	Units
Amp Gain		@2Ohm, 20Hz - 20kHz	-	19.6	-	dB
DSP Gain	SE1 (Single Amp)	@2Ohm, 1kHz	-60	-	0	dB
DSP Gain	SE2 (Line Output)	@2Ohm, 1kHz	-60	-	6.5	dB
Input Sensitivity		1x 100W@4Ohm, 1kHz, 23.5dB		775		mV
Filter Gain		Butterworth, Q= 0.707	-	4	-	dB
Cutoff Frequency		HFP	0.25	-	2	kHz
Cuton Frequency		LFP	-	20	-	kHz
SNR		1x 100W@2Ohm, THD+N=1%, 25.8dB, A-weighting				dB
THD+N		5W@2Ohm, 1kHz,25.8dB		0.19		%
ITIDTN		10W@2Ohm, 1kHz, 25.8dB		0.21		%
Input Impedance		-		10		kΩ
Supported Sampl	ing Rates	-	-	48	-	kHz
Output Noise Level		A-weighting, Input Connected to GND, 25.8dB		110		uV
DC Offset		-		10		mV
Crosstalk Separation		20Hz-20kHz, Gain=26dB	-	-60	-	dB

Note:

Sure Electronics could modify the JAB series cutoff frequency by first order crossover filter according to customers' requirements. 500 pieces MOQ will be applied. Please feel free to contact with info@sure-electronics.com for more detailed information.

It is suggested to use power supply whose output voltage is within DC15V-24V and output current is higher than 1A to charge batteries with AA-JA11113.

Block Diagram



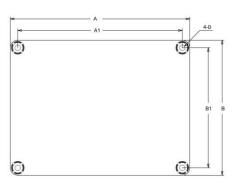
LED lights for JAB2v2

	LED Status				
	LED1 (Bluetooth)	D4 (MPPT Charging)		Function	
	ON	/		Bluetooth working properly	
On Board	Blinking	/		Bluetooth searching for network	
	/	Blinking (or ON	MPPT Charging	
	/	OFF		MPPT Charging finished	
	J7 (Bluetooth)	J8 (MPPT)	J6 (Power)		
	/	Blinking or ON	/	MPPT Charging	
Extended	/	OFF	/	MPPT Charging finished	
Ports	ON	/	/	Bluetooth working properly	
7 07 13	Blinking	/	/	Bluetooth searching for network	
	/	1	ON	Working	
	/	/	OFF	Not Working	
	Red LED	Green LED			
LED On	(Power)	(Switch)			
Extension	ON	ON		Working	
Board	OIV	OFF	:	Mute	
	OFF	/		Power Disconnected	

Note: Diagram 1

There are 3 colors for extended LED indicators, which are red, green and blue. The LED color for each port is at random.

Mechanical Dimensions



Notes

- 1. The output power is rated at the condition THD+N 10%,1kHz sine wave.
- 2. Stresses beyond the power supply range maximum ratings may cause permanent damage.
- 3. None typical load may cause rated power reduction.
- 4. Dimensions mean length and width of PCB only, excluding excessive part out of the PCB outline.
- All parameters were tested with Rohde & Schwarz UPV audio analyzer (AES17 filter enabled) and AP AUX0025 filter. Linear Power Supply units were used for testing.
- 6. Sure Electronics promises all standard products life cycle more than 5 years. Sure Electronics reserves the right to update the version without notice and we will reserve the right to stop supporting or providing limited support for the old version to be compatible with new version. Please recognize PCB version of JAB series before using and refer to the matched documents. Any problem, please feel free to contact us.
- 7. Some incompatibility problems may occur due to version update, like popping noise, which will not affect the normal use. All the products sent to retail customers are the latest version. We will provide back-to-order service (100 Pieces MOQ needed) for our distributors in 5 years.
- 8. There is a built-in antenna on the board for stable connection. An external antenna port is also provided on board to ensure stable connection even if JAB2v2 is installed in a cabinet.
- Two jumpers are provided on J11. Please do not remove them unless J11 is used to connect with JAB3 or the external volume control potentiometer.

Dimensions	A	A1	B	B1	D
	(inch/mm)	(inch/mm)	(inch/mm)	(inch/mm)	(inch/mm)
	3.60/91.44	3.30/83.8	2.70/68.6	2.40/61.0	0.14/3.6

Notes:

- · All dimensions are typical in inches/mm
- $\cdot \text{ Tolerance } x.xx = \pm 0.02(\pm 0.50)$

Height: (Tolerance $x.xx = \pm 0.2$ inch/ 5mm)

AA-JA32171:0.79inch/20.1mm

· The height of the boards is measured from the bottom of the boards to the top of the components



WONDOM Audio Technology www.wondom.com

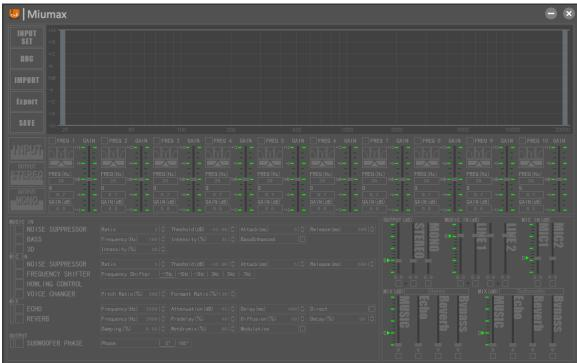
Wonder Meeting with Melody!

Add:3F, F6, No.9, Weidi Rd.,

Xianlin University Downtown, Qixia Dist., Nanjing, China

www.wondom.com store.sure-electronics.com Email: store@sure-electronics.com Skype: surewebstore

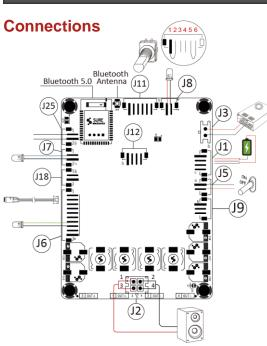
PC UI Control



With connection of WONDOM ICP5 or higher version(s), Customers can get PC UI control method for JAB2v2, which is full of playability and provides various functions.

Multiple Functions:

- Gain adjustment
- · Volume adjustment
- · High-pass filter
- · Low-pass filter
- Noise suppressor
- Bass
- 3D
- · Frequency shifter
- · Voice changer
- Echo
- Reverb
- EQ setting
- · Graphic Interface



Audio Input Bluetooth 5.0 Module

There is a built-in antenna on the board for stable connection. A port for external antenna is also provided for such applications that JAB2v2 may need to be installed in a cabinet. You can find the external antenna in the Functional cables kit. (AA-JA11114).

3.5mm AUX IN port:

Pin 6, 7, 8 of J6 is used for AUX-IN. You can get the 3.5mm AUX-IN cable in the Functional cables kit. (AA-JA11114 / AA-JA11116)

LED Indicators

- LED1, Bluetooth LED Indicator
- D4, MPPT Charging LED Indicator

As for the details about the indicators, please refer to 'LED Lights for JAB2v2' part.

Power

Power Connector:

• J3 Molex-2Pin-3mm

Pin	Definition
1	VCC
2	GND

Battery Charging Connector:

• J1 PH-4Pin-2mm

Pin	Definition
1	VBAT
2	VBAT
3	GND
4	GND

It is suggested to use a power supply, whose output voltage is within DC15-24V and current is higher than 1A to charge the batteries with AA-JA11113.

Audio Output Speaker Output Connector:

J2 Molex-4Pin-3mm

Pin		Definition
	1	OUT+
	2	OUT-
	3	OUT+
	4	OUT-

Mixed Audio Output Connector:

J25, PH-2Pos-2mm

Pin	Definition
1	AGND
2	Mixed Out

External Bluetooth LED Indicator Connector:

• J7, PH-2Pin-2mm

Pin	Definition
1	LED-
2	ED+

Control

Bluetooth Pairing Cancellation Connector:

• J18 PH-2Pin-2mm

Pin	Definition
1	EN
2	+3.3V

Short circuit 'EN' and '+3.3V' to cancel the Bluetooth pairing.

Shutdown Control Connector:

• J5 PH-2Pin-2mm

Pin	Definition
1	GND
2	EN

Short circuit 'GND' and 'EN' to shut down JAB2v2.

Synchronization Port:

J9 PH-3Pin-2mm

Pin	Definition
1	STBY
2	GND
3	MUTE

Programming Port:

• J12, PH-4Pos-2mm

	,
Pin	Definition
1	VIN
2	GND
3	RXD
4	TXD

Connect with ICP5 or higher version(s) for PC UI control.

External MPPT Charging LED Indicator Connector:

• J8, PH-2Pin-2mm

Pin	Definition
1	LED+
2	LED-

Volume Control Connector:

• J11 PH-6Pin-2mm

Pin	Definition
1	LIN
2	LOUT
3	GND
4	GND
5	ROUT
6	RIN

There are two jumpers coming with J11 port. Please don't remove them unless J11 port is used for connection with JAB3 or the external volume control potentiometer.

Extension Functions Extension Connector:

J6 PH-10Pin-2mm

Pin	Definition
1	VCC
2	VCC
3	GND
4	LED1
5	KEY1
6	LIN
7	GND
8	RIN
9	KEY2
10	LED2

JAB2v2 can connect with Interface extension board (AA-JA11112) to get AUX-IN and

External Power LED Indicator Connector:

Pin 3,4 of J6 is used as power LED indicator.

Pin	Definition
3	LED-
4	LFD+

www.wondom.com store.sure-electronics.com Email: store@sure-electronics.com Skype: surewebstore

Sure Electronics

Make Your Audio Application Simple!

3F, F6, No. 9, Weidi Road, Qixia Dist., Nanjing, China